

Product Data





A10041



The EZ Flex ™ Expandable Air Filter sets the precedent in the air filtration industry. Coupling easy, time saving assembly and flexible design, the EZ Flex filter is the answer for any contractor who wants to save both time and money.

FEATURES/BENEFITS

FLEXIBLE DESIGN — EZXCAB can be used in upflow, downflow and horizontal applications.

STURDY FLEXIBLE CABINET DESIGN — The EZXCAB features a sturdy 20 gauge powder coat painted cabinet that can withstand the weight of a 400-lb. (181 kg) furnace. The EZXCAB can be easily upgraded to the EAC — Electronic Air Cleaner.

EFFICIENT DESIGN — The EZ Flex filter is rated at MERV 10 with a MERV 13 replacement available. MERV (ASHRAE Standard 52.2, Minimum Efficiency Reporting Value) for residential filters will typically be in range of MERV 1-13. The higher value the more efficient the filter.

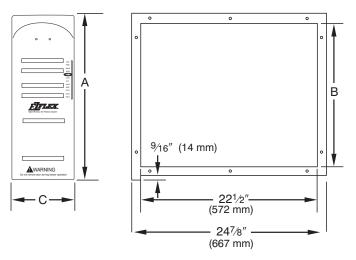
FILTER CHANGE REMINDER — The EZXCAB is equipped with a month indicator to remind the homeowner when to change the filter.

SYSTEM FRIENDLY PRESSURE DROP — The EZ Flex filter protects HVAC system by not producing significant pressure drop, therefore allowing the system to operate at its optimum efficiency.

LARGE DUST HOLDING CAPACITY — The EZ Flex has a high dust holding capacity. This increases the time between filter changes.

The exceptionally large surface area traps dust, pollen, molds, tobacco, smoke, grease, soot, bacteria, and animal dander to provide cleaner, fresher air that is free of airborne pollutants and irritants regardless of the season.

DIMENSIONS



A09617

MODEL	Α	В	С
EZXCAB-1016	16-15/16" (430mm)	13-7/8" (352mm)	7-1/4" (184mm)
EZXCAB-1020	20-15/16" (532mm)	17-7/8" (454mm)	7-1/4" (184mm)

MODEL NUMBER NOMENCLATURE

1 2 3 4 5 6 7 8 9 10 11 12 E Z X C A B B B 1 0 1 6

Product Type		Size	
EZ Flex Media Filter		1016	
		1020	
Model Type			
with cabinet	Bı	rand	
	Br	ryant	

PHYSICAL DATA

SIZE	016	020
Rated Air Flow	600-1600 CFM	600-2000 CFM
MERV	10	10
Dust Holding Capacity (grams)	95.5	151
Atmospheric Dust Spot Efficiency (initial)	30%	30%
Typical Static Pressure Drop (in. wc.) Clean @ max. airflow)	.25	.22
Filter Media	Synt	hetic
Filter Area (sq. ft / sq. m)	23.14 / 2.15	28.58 / 2.66
Shipping Weight	18.5 lb / 8.4 kg	20.5 lb / 9.3 kg

PLEATED MEDIA FILTER	EFFICIENCY 1		PRESSURE DROP 2	DUST HOLDING CAPACITY 3
16-in.	MERV 10	E1: 16.5%		
		E2: 45.7%	0.21 – in.	95.5g
		E3: 75.9%		
20-in.	IVIENV IU	E1: 26.1%		
		E2: 52.0%	0.20-in.	151.0g
		E3: 82.3%		

NOTES:

- 1. Minimum Efficiency Reporting Value (MERV) is specified by ASHRAE Standard 52.2. It is based on lab tests to determine the filter's ability to trap particles. MERVs for residential filters will typically be in the range of MERV 1-10. The higher the value, the more efficient the filter. MERV 10 filters have a minimum of 85% particle collection efficiency in the .3 - .10 micron particle size range. (Human hair is approximately 50 - 100 microns in diameter.) All three sizes of

 - E1: MINIMUM Average Efficiency for particles sized between 0.3 and 1 micron. E2: MINIMUM Average Efficiency for particles sized between 1 and 3 microns.
 - E3: MINIMUM Average Efficiency for particles sized between 3 and 10 microns.
 - Reaches 99% efficiency for particles sized between 7 and 10 microns at 0.40 in. pressure drop.
- 2. Initial pressure drop (in. wc) at rated airflow (1400CFM for 0016, 1700CFM for 020.
- 3. At 0.6-in. pressure drop and 492 FPM per ASHRAE 52.2.

REPLACEMENT FILTERS

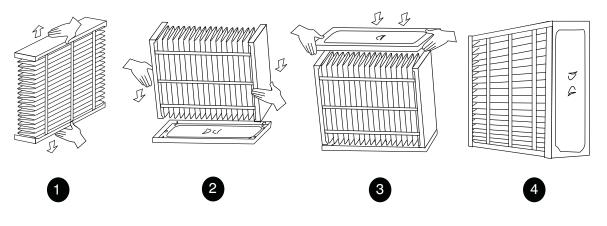
REPLACEMENT FILTERS ORDER NUMBER			
MERV 10 EXPXXFIL0016 EXPXXFIL0020			
MERV 13	EXPXXFIL0316	EXPXXFIL0320	
Quantity per Carton	10	10	

PRESSURE DROP AT VARIOUS AIRFLOWS (CLEAN)

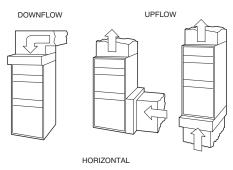
AIRFLOW (CFM)	FACTORY SUPPLIED FURNACE/FAN COIL FILTER	EXPXXFIL0016	EXPXXFIL0020	
	RESISTANCE (INCHES OF WATER) (CLEAN FILTER)			
600	0.015	0.045	0.025	
800	0.020	0.070	0.045	
1000	0.030	0.110	0.075	
1200	0.035	0.150	0.100	
1400	0.045	0.210	0.130	
1600	0.055	0.250	0.160	
1800	0.062	_	0.200	
2000	0.070	_	0.220	
2200	_	_	_	

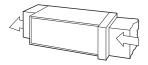
NOTE: When applying the EZ Flex, attention must be given to the duct and system design because all these components affect system static pressure. The EZ Flex has a higher static pressure drop than the typical factory supplied furnace and/or fan coil filter (as shown above), but is designed to ensure proper system efficiency and reliability when applied to a properly designed duct system and properly sized HVAC equipment.

ASSEMBLY

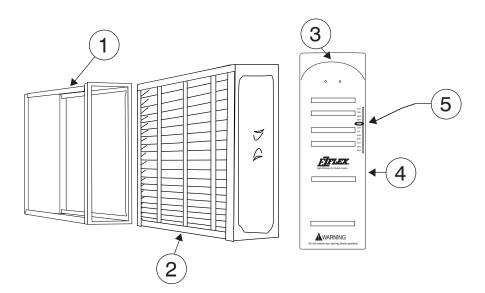


A01397





A09650



COMPONENT NUMBER	PART DESCRIPTION
1	Cabinet Top
2	EZ Flex Filter Media
3	Access Handle
4	Access Door
5	Filter Change Reminder

©2010 Bryant Heating & Cooling Systems • 7310 W. Morris St. • Indianapolis, IN 46231

Printed in U.S.A.

Edition Date: 01/10

Catalog No. PDSEZCB-04