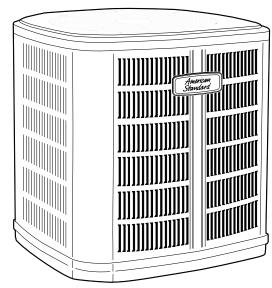


Product Data

Split System Cooling

4A7A4018L1000A 4A7A4024L1000A 4A7A4025L1000B 4A7A4030L1000A 4A7A4031L1000A 4A7A4036L1000A/B 4A7A4037L1000A/B 4A7A4042L1000A 4A7A4043L1000A 4A7A4048L1000A 4A7A4060L1000A



Note: "Graphics in this document are for representation only. Actual model may differ in appearance."



Product Specifications

Model No. (a)	4A7A4018L1000A	4A7A4024L1000A	4A7A4025L1000B	
POWER CONNS. — V/PH/HZ (b)	208/230/1/60	208/230/1/60	208/230/1/60	
MIN. BRCH. CIR. AMPACITY	12	14	14	
BR. CIR. PROT. RTG. — MAX. (AMPS)	20	25	20	
COMPRESSOR	DURATION® - SCROLL	DURATION® - SCROLL	DURATION® - SCROLL	
RL AMPS — LR AMPS	9 — 63	10.1 — 52	10.1 — 52	
Outdoor Fan FL AMPS	0.60	0.90	0.90	
Fan HP	1/15	1/8	1/8	
Fan Dia (inches)	18.2	18.2	18.2	
Coil	SPINE FIN™	SPINE FIN™	SPINE FIN™	
Refrigerant R-410A	4 LBS., 2 OZ	4 LBS., 11 OZ / 4 LBS., 2 OZ	4 LBS., 11 OZ / 4 LBS., 2 OZ	
LINE SIZE — IN. O.D. GAS (c)	3/4	3/4	3/4	
LINE SIZE — IN. O.D. LIQ. (c)	3/8	3/8	3/8	
Charge Spec. Subcooling	10°F	10°F	10°F	
Dimensions H x W X D Crated (IN.)	30.1 x 26.7 x 30	30.1 x 26.7 x 30	30.1 x 26.7 x 30	
Weight — Shipping (lbs.)	153	153	153	
Weight — Net (lbs.)	133	133	133	
Optional Accessories:		1	1	
Anti-short Cycle Timer	TAYASCT501A	TAYASCT501A	TAYASCT501A	
Evaporator Defrost Control	AY28X079	AY28X079	AY28X079	
Rubber Isolator Kit	BAYISLT101	BAYISLT101	BAYISLT101	
Extreme Condition Mount Kit	BAYECMT023	BAYECMT023	BAYECMT023	
Start Kit	BAYKSKT263	BAYKSKT263	BAYKSKT263	
Crankcase Heater Kit	BAYCCHT302	BAYCCHT302	BAYCCHT302	
Seacoast Kit	BAYSEAC001	BAYSEAC001	BAYSEAC001	
Low Ambient Kit	BAYLOAM103	BAYLOAM103	BAYLOAM103	
Refrigerant Lineset (d)				
Service Valve Panel Cover	TAYSVPANL0022AA	TAYSVPANL0022AA	TAYSVPANL0022AA	

⁽a) Certified in accordance with the Unitary Air-conditioner equipment certification program which is based on AHRI standard 210/240.

⁽b) Calculated in accordance with N.E.C. Only use HACR circuit breakers or fuses.

⁽c) Standard line lengths — 60', Standard lift — 60' Suction and Liquid line. For Greater lengths and lifts refer to refrigerant piping software Pub#32–3312–0* (* denotes latest revision).

⁽d) 25, 30, 35 and 50 foot linesets available. For a complete listing of lineset options available from equipment or supply stores, refer to the American Standard Quick Reference Guide.



Product Specifications

Model No. (a)	4A7A4030L1000A/ 4A7A4031L1000A	4A7A4036L1000A/ 4A7A4036L1000B	4A7A4037L1000A/ 4A7A4037L1000B	
POWER CONNS. — V/PH/HZ (b)	208/230/1/60	208/230/1/60	208/230/1/60	
MIN. BRCH. CIR. AMPACITY	17	18	18	
BR. CIR. PROT. RTG. — MAX. (AMPS)	25	30	30	
COMPRESSOR	DURATION® - SCROLL	DURATION® - SCROLL	DURATION® - SCROLL	
RL AMPS — LR AMPS	12.8 — 68	14.1 — 72 / 13.6 — 79	14.1 — 72 / 13.6 — 79	
Outdoor Fan FL AMPS	0.71/.64	0.77	0.64	
Fan HP	1/8	1/8	1/8	
Fan Dia (inches)	23.0	23.0	23.0	
Coil	SPINE FIN™	SPINE FIN™	SPINE FIN™	
Refrigerant R-410A	4 LBS., 11 OZ	5 LBS., 8 OZ	5 LBS., 3 OZ	
LINE SIZE — IN. O.D. GAS (c)	3/4	3/4	3/4	
LINE SIZE — IN. O.D. LIQ. (c)	3/8	3/8	3/8	
Charge Spec. Subcooling	10°F	10°F	8°F	
Dimensions H x W X D Crated (IN.)	34 x 30.1 x 33	38 x 30.1 x 33	38 x 30.1 x 33	
Weight — Shipping (lbs.)	183	183	183	
Weight — Net (lbs.)	156	156	156	
Optional Accessories:				
Anti-short Cycle Timer	TAYASCT501A	TAYASCT501A	TAYASCT501A	
Evaporator Defrost Control	AY28X079	AY28X079	AY28X079	
Rubber Isolator Kit	BAYISLT101	BAYISLT101	BAYISLT101	
Extreme Condition Mount Kit	BAYECMT023	BAYECMT023	BAYECMT023	
Start Kit	BAYKSKT263	BAYKSKT263	BAYKSKT263	
Crankcase Heater Kit	BAYCCHT302	BAYCCHT302	BAYCCHT302	
Seacoast Kit	BAYSEAC001	BAYSEAC001	BAYSEAC001	
Low Ambient Kit	BAYLOAM103	YLOAM103 BAYLOAM103		
Refrigerant Lineset (d)				
Service Valve Panel Cover	TAYSVPANL0032AA	TAYSVPANL3343AA	TAYSVPANL3343AA	

⁽a) Certified in accordance with the Unitary Air-conditioner equipment certification program which is based on AHRI standard 210/240.

 ⁽b) Calculated in accordance with N.E.C. Only use HACR circuit breakers or fuses.
 (c) Standard line lengths — 60', Standard lift — 60' Suction and Liquid line. For Greater lengths and lifts refer to refrigerant

piping software Pub#32–3312–0* (* denotes latest revision).

(d) 25, 30, 35 and 50 foot linesets available. For a complete listing of lineset options available from equipment or supply stores, refer to the American Standard Quick Reference Guide.



Product Specifications

Model No. (a)	4A7A042L1000A/ 4A7A043L1000A	4A7A4048L1000A	4A7A4060L1000A		
POWER CONNS. — V/PH/HZ (b)	280/230/1/60	280/230/1/60	280/230/1/60		
MIN. BRCH. CIR. AMPACITY	22	24	27		
BR. CIR. PROT. RTG. — MAX. (AMPS)	35	40	50		
COMPRESSOR	DURATION® - SCROLL	DURATION® - SCROLL	DURATION® - SCROLL		
RL AMPS — LR AMPS	16.7 – 109	18.5 — 124	20.8 — 127.1		
Outdoor Fan FL AMPS	0.93	1.05	1.05		
Fan HP	1/5	1/5	1/5		
Fan Dia (inches)	27.5	27.5	27.5		
,					
Coil	SPINE FIN™	SPINE FIN™	SPINE FIN™		
Refrigerant R-410A	6 LBS., 2 OZ / 5 LBS., 5 OZ	5 LBS., 3 OZ	7 LBS., 10 OZ		
LINE SIZE — IN. O.D. GAS (c)	7/8	7/8	7/8		
LINE SIZE — IN. O.D. LIQ. (c)	3/8	3/8	3/8		
Charge Spec. Subcooling	12°F	10°F	10°F		
Dimensions H x W X D Crated (IN.)	34.4 x 35.1 x 38.7	34.4 x 35.1 x 38.7	42.4 x 35.1 x 38.7		
Weight — Shipping (lbs.)	216	212	246		
Weight — Net (lbs.)	184	189	211		
Optional Accessories:					
Anti-short Cycle Timer	TAYASCT501A	TAYASCT501A	TAYASCT501A		
Evaporator Defrost Control	AY28X079	AY28X079	AY28X079		
Rubber Isolator Kit	BAYISLT101	BAYISLT101	BAYISLT101		
Extreme Condition Mount Kit	BAYECMT004	BAYECMT004	BAYECMT004		
Start Kit	BAYKSKT263	BAYKSKT263	BAYKSKT263		
Crankcase Heater Kit	BAYCCHT301	BAYCCHT301	BAYCCHT301		
Seacoast Kit	BAYSEAC001	BAYSEAC001	BAYSEAC001		
Low Ambient Kit	BAYLOAM103	BAYLOAM103	BAYLOAM103		
Refrigerant Lineset (d)					
Service Valve Panel Cover			TAYSVPANL0044AA		

⁽a) Certified in accordance with the Unitary Air-conditioner equipment certification program which is based on AHRI standard

 ⁽b) Calculated in accordance with N.E.C. Only use HACR circuit breakers or fuses.
 (c) Standard line lengths — 60', Standard lift — 60' Suction and Liquid line. For Greater lengths and lifts refer to refrigerant piping software Pub#32-3312-0* (* denotes latest revision).

⁽d) 25, 30, 35 and 50 foot linesets available. For a complete listing of lineset options available from equipment or supply stores, refer to the American Standard Quick Reference Guide.



Sound Power Level

Sound Power Level									
MODEL	A-Weighted Sound Power Level [dB(A)]	Full Octave Sound Power(dB)							
		63 Hz*	125 Hz	250 Hz	500 Hz	1000 Hz	2000 Hz	4000 Hz	8000 Hz
4A7A4018L1	71	74	71	65	68	67	63	56	50
4A7A4024L1 4A7A4025L1	71	74	71	65	68	67	63	56	50
4A7A4030L1 4A7A4031L1	71	73	73	72	69	68	60	52	45
4A7A4036L1 4A7A4037L1	71	73	73	72	69	68	60	52	45
4A7A4042L1 4A7A4043L1	71	81	72	69	69	66	60	57	54
4A7A4048L1	71	81	72	69	69	66	60	57	54
4A7A4060L1	71	81	72	69	69	66	60	57	54



Accessory Description and Usage

Anti-Short Cycle Timer — Solid state timing device that prevents compressor recycling until five (5) minutes have elapsed after satisfying call or power interruptions. Use in area with questionable power delivery, commercial applications, long lineset, etc.

Evaporation Defrost Control — SPST Temperature actuated switch that cycles the condenser off as indoor coil reaches freeze-up conditions. Used for low ambient cooling to 30°F with TXV.

Rubber Isolators — Five (5) large rubber donuts to isolate condensing unit from transmitting energy into mounting frame or pad. Use on any application where sound transmission needs to be minimized.

Hard Start Kit — Start capacitor and relay to assist compressor motor startup. Use in areas with marginal power supply, on long linesets, low ambient conditions, etc.

Extreme Condition Mount Kit — Bracket kits to securely mount condensing unit to a frame or pad without removing any panels. Use in areas with high winds, or on commercial roof tops, etc.

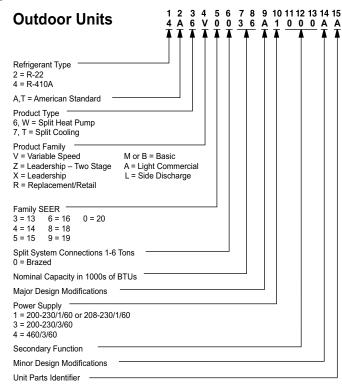
AHRI Standard Capacity Rating Conditions

AHRI Standard 210/240 Rating Conditions

- 1. Cooling 80°F DB, 67°F WB air entering indoor coil, 95°F DB air entering outdoor coil.
- High Temperature Heating 47°F DB, 43°F WB air entering outdoor coil, 70°F DB air entering indoor coil.
- 3. Low Temperature Heating 17°F DB air entering indoor coil.
- 4. Rated indoor airflow for heating is the same as for cooling.

AHRI Standard 270 Rating Conditions — (Noise rating numbers are determiend with the unit in cooling operations.) Standard Noise Rating number is at 95°F outdoor air.

Model Nomenclature





Schematic Diagrams

Figure 1. 1.5-4.0 Ton Models

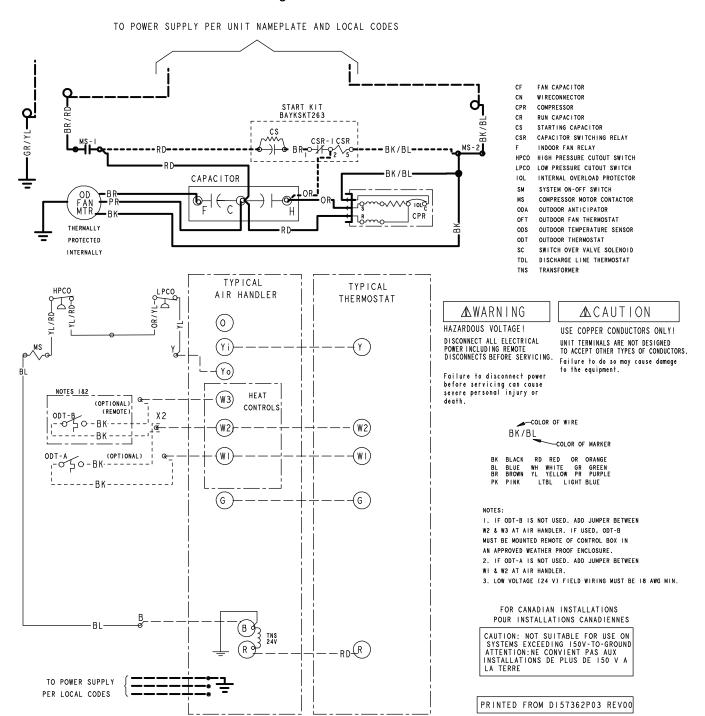


Figure 2. 5.0 Ton Models

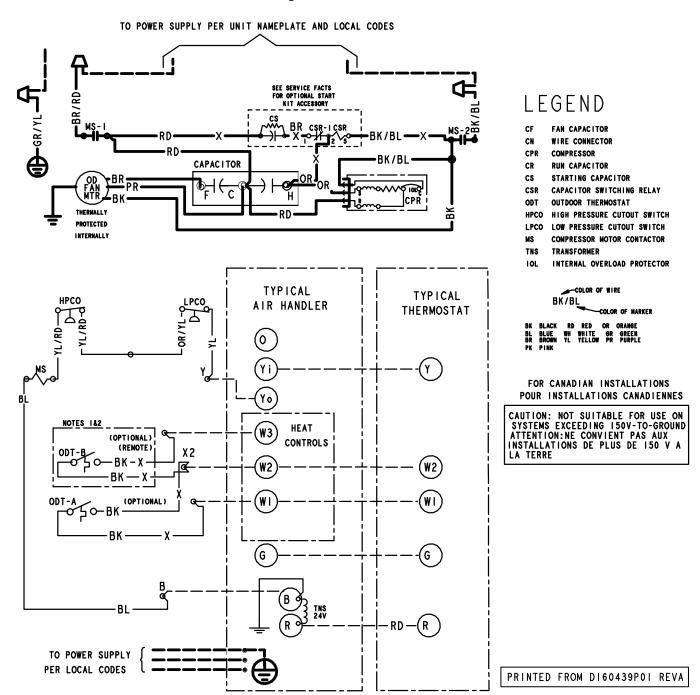
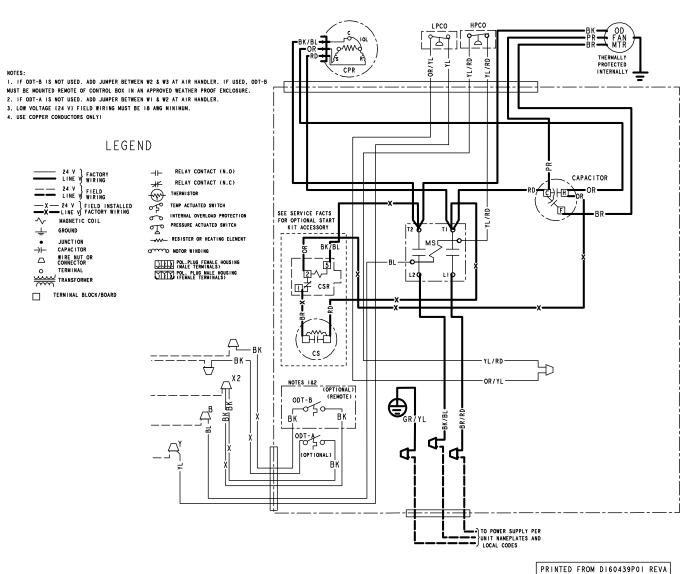
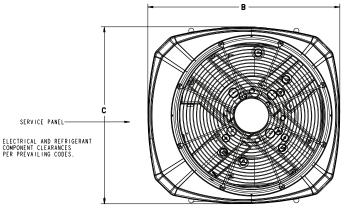


Figure 3. 5.0 Ton Models

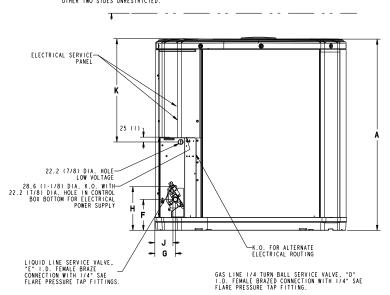




Outline Drawing



TOP DISCHARGE AREA SHOULD BE
UNRESTRICTED FOR AT LEAST 1524 (5 FET)
ABOVE UNIT, UNIT SHOULD BE PLACED SO ROOF
RUN-OFF WATER DOES NOT POUR DIRECTLY ON UNIT,
AND SHOULD BE AT LEAST 305 (12") FROM WALL AND
ALL SURROUNDING MEMBEREY ON TWO SIDES.
OTHER TWO SIDES UNRESTRICTED.



Model	Base	Α	В	С	D	Е	F	G	Н	J	K
4A7A4018L	2	730 (28-3/4)	724 (28-1/2)	651 (25-5/8)	3/4	3/8	127 (5)	57 (2-1/4)	194 (7-5/8)	38 (1-1/2)	457 (18)
4A7A4024L 4A7A4025L	2	730 (28-3/4)	724 (28-1/2)	651 (25-5/8)	3/4	3/8	127 (5)	57 (2-1/4)	194 (7-5/8)	38 (1-1/2)	457 (18)
4A7A4030L 4A7A4031L	3	730 (28-3/4)	829 (32-5/8)	756 (29-3/4)	3/4	3/8	127 (5)	76 (3)	197 (7-3/4)	60 (2-3/8)	508 (20)
4A7A4036L 4A7A4037L	3	832 (32-3/4)	829 (32-5/8)	756 (29-3/4)	3/4	3/8	127 (5)	76 (3)	197 (7-3/4)	60 (2-3/8)	508 (20)
4A7A4042L 4A7A4043L	4	741 (29-1/8)	946 (37-1/4)	870 (34-1/4)	7/8	3/8	143 (5-5/8)	83 (3-1-4)	206 (8-1/8)	70 (2-3/4)	508 (20)
4A7A4048L	4	741 (29-1/8)	946 (37-1/4)	870 (34-1/4)	7/8	3/8	143 (5-5/8)	83 (3-1-4)	206 (8-1/8)	70 (2-3/4)	508 (20)
4A7A4060L	4	943 (37-1/8)	946 (37-1/4)	870 (34-1/4)	7/8	3/8	152 (6)	98 (3-7/8)	219 (8-5/8)	86 (3-3/8)	508 (20)



Mechanical Specification Options

General

The outdoor condensing units are factory charged with the system charge required for the outdoor condensing unit, ten (10) feet of tested connecting line, and the smallest rated indoor evaporative coil match. This unit is designed to operate at outdoor ambient temperatures as high as 115°F. Cooling capacities are matched with a wide selection of air handlers and furnace coils that are AHRI certified. The unit is certified to UL 1995. Exterior is designed for outdoor application.

Casing

Unit casing is constructed of heavy gauge, galvanized steel and painted with a weather-resistant powder paint finish. The corner panels are prepainted. All panels are subjected to our 1,000 hour salt spray test.

Refrigerant Controls

Refrigeration system controls include condenser fan, compressor contactor and low and high pressure switches. A factory supplied, field installed liquid line drier is standard.

Compressor

The compressor features internal over temperature and pressure protection. Other features include: Centrifugal oil pump and low vibration and noise.

Condenser Coil

The outdoor coil provides low airflow resistance and efficient heat transfer. The coil is protected on all four sides by louvered panels.

Low Ambient Cooling

As manufactured, this system has a cooling capacity to 55°F. The addition of an evaporator defrost control permits operation to 40°F. The addition of an evaporator defrost control with TXV permits low ambient cooling to 30°F.

The addition of the BAYLOAM107A low ambient kit permits ambient cooling to 20°F.

Thermostats—Cooling only and heat/cooling (manual and automatic change over). Sub-base to match thermostat and locking thermostat cover.



About American Standard Heating and Air Conditioning

American Standard has been creating comfortable and affordable living environments for more than a century. For more information, please visit www.americanstandardair.com.





The AHRI Certified mark indicates company participation in the AHRI Certification program. For verification of individual certified products, go to ahridirectory.org.

The manufacturer has a policy of continuous data improvement and it reserves the right to change design and specifications without notice. We are committed to using environmentally conscious print practices.